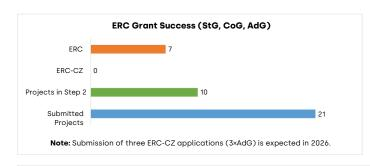
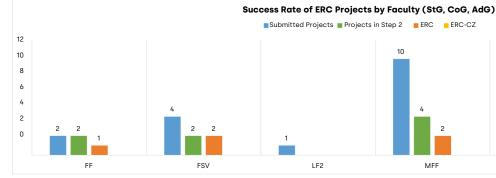
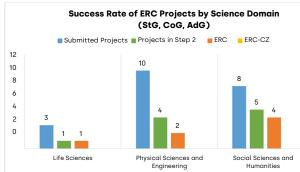
## **Project Submissions** and Success Rate **ERC 2024**

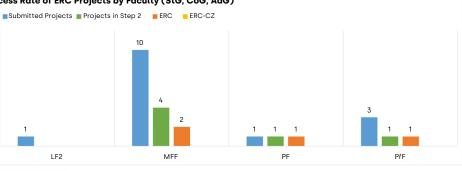
## **P P G** Charles University

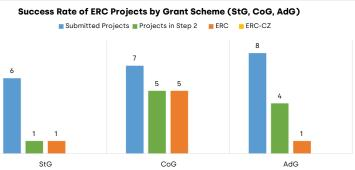


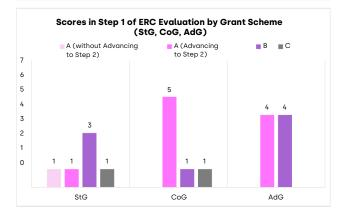
Success Rate of Awarded ERC Grants (StG, CoG, AdG)	33 %
Success Rate of Advancing to Step 2 (StG, CoG, AdG)	48 %
Overall Success Rate of Awarded ERC Grants (incl. SyG)	<b>29</b> %

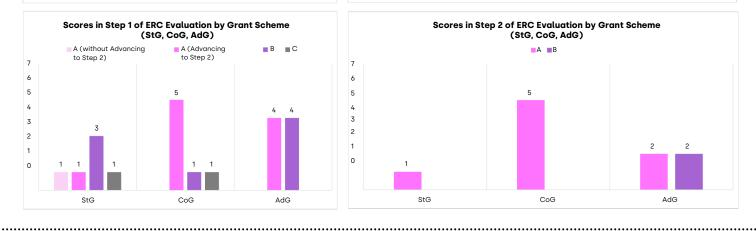


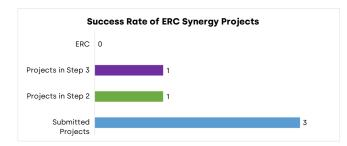


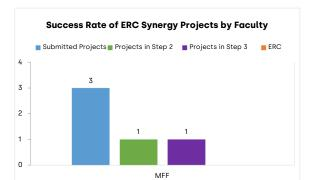




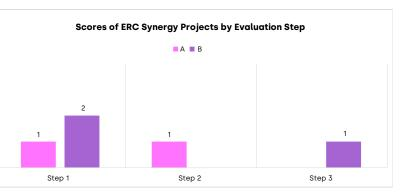












## Since the submission and evaluation of ERC grants span more than one calendar year, the data do not correspond to results within individual calendar years.

1